
832 Eglinton Avenue E 10,365 SF of Available Space Across Two Floors



Trevor Ellis*

Senior Vice President 905.247.9229 • tellis@lennard.com

Brian Heming

Sales Representative 416.915.5685 • bheming@lennard.com



200-55 University Avenue, Toronto 416.649.5920 *Broker

832 Eglinton Avenue E



Property Highlights

- Prime location in Laird/Eglinton Node, North York
- Directly along new Crosstown LRT, adjacent to upcoming Laird Station
- Multi-level space with freight elevator servicing all floors
- Ample parking behind building and along street front

Building Features

- Private offices along back wall
- Open kitchen area
- Power: 200 amps, 600 volts, 3 phase 3 watts
- Rooftop HVAC system

- Air Conditioning and security system
- Bus Line & Metro/Subway
- Signage
- Wheelchair Accessible
- Mezzanine



Available Space

Main Level: 3,360 SF Mezzanine Level: 3,000 SF Lower Mezzanine Level: 3,000 SF Basement: 1,000 SF



Parking 9 Parking Spaces



Net Rent Contact Broker

Additional Rent \$8.34 PSF (2023 Est.)



Zoning CR2.1 ((C0.7;r1.1)*298)



Availability Vacant





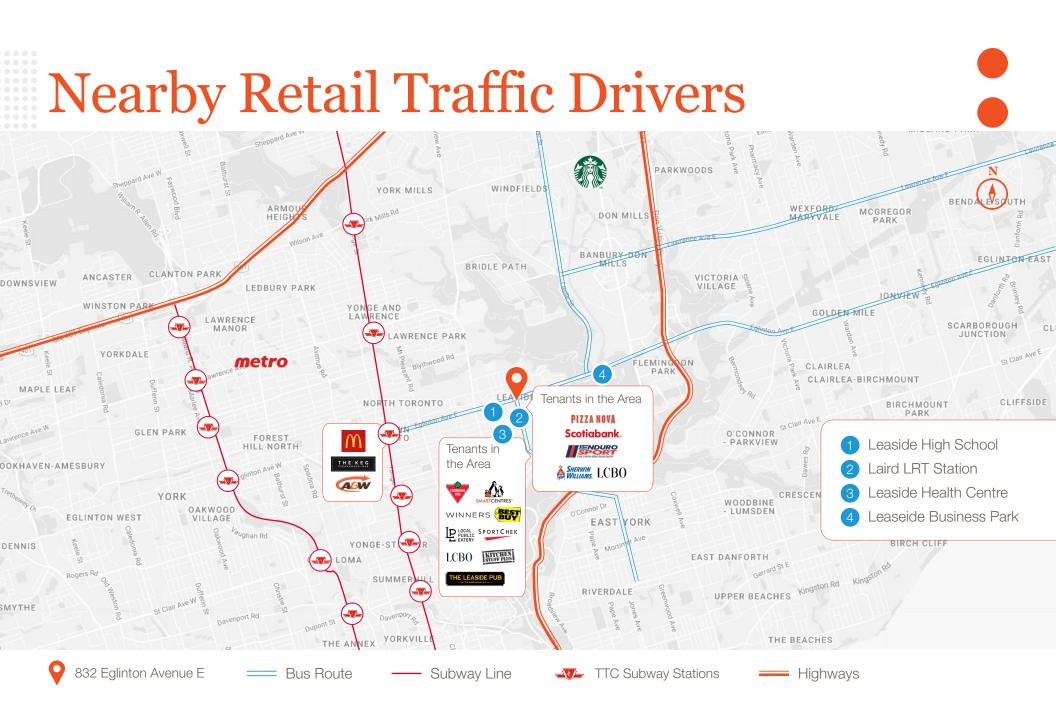
Clear Height Main Floor: 18' Upper Mezzanine Floor: 12'

Lower Mezzzanine Floor: ~10'

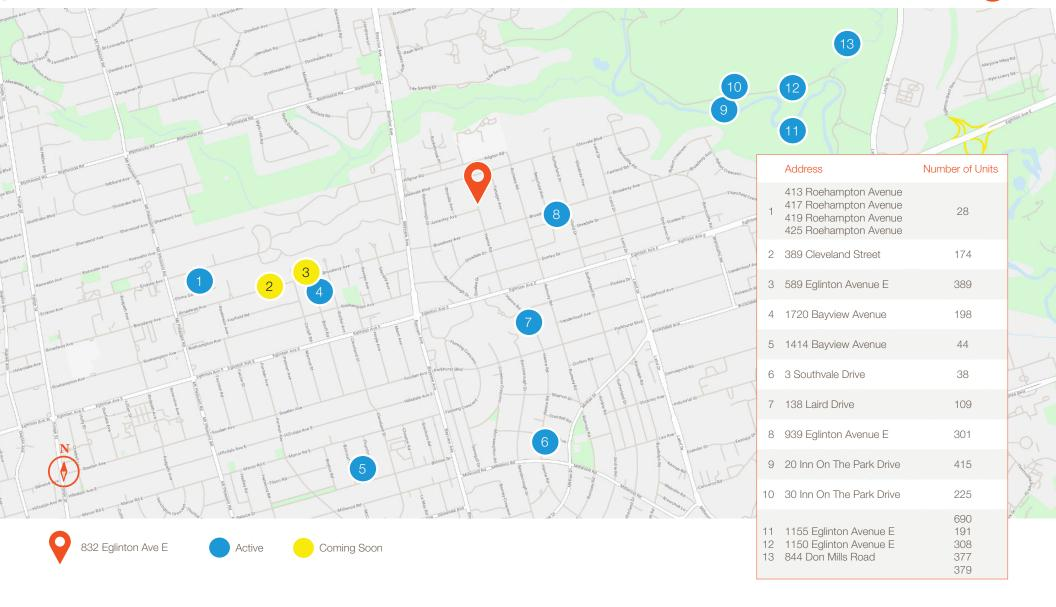


Loading

Building backs onto a lane and has a loading door at ground level

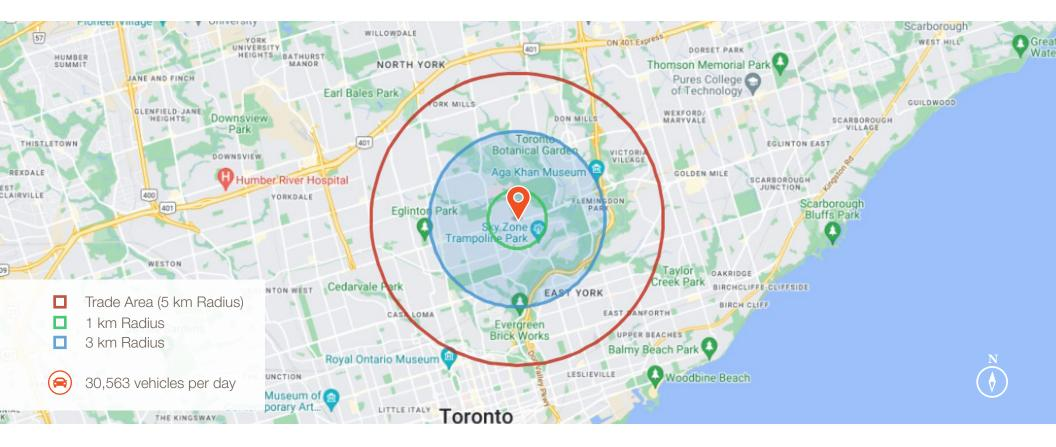


New Developments



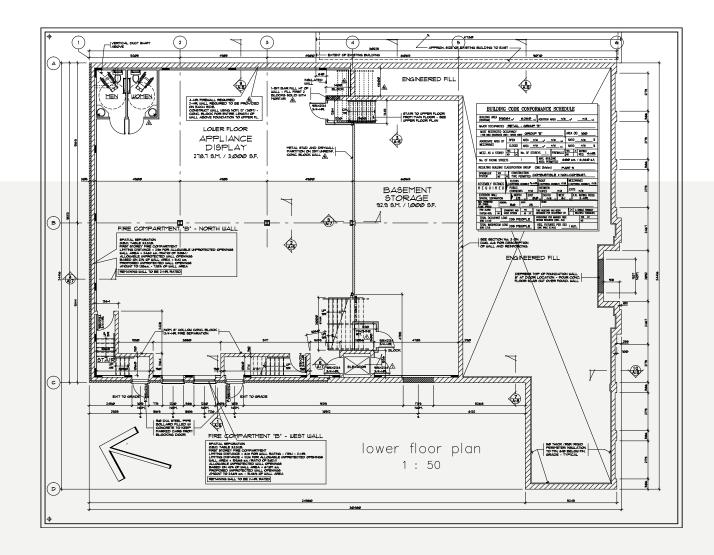
832 Eglinton Avenue E

Demographics



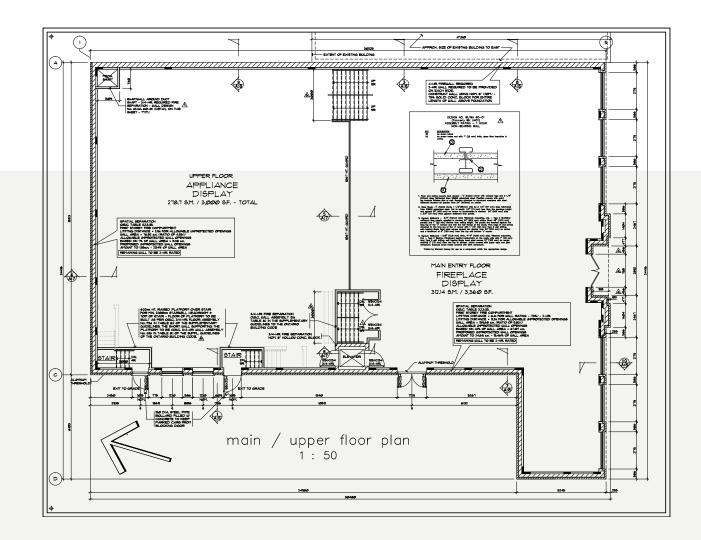
Criteria	Aggregation	Trade Area (5 km Radius)	1 km Radius	3 km Radius
Total Population	Sum	384,358	11,075	142,913
Total Daytime Population	Sum	409,771	13,890	168,264
Avg. Household Income	Average	180,357	241,094	159,600
Average Age	Average	42	42	41
Avg. Annual Household Spending	Average	\$156,690.95	\$209,444.70	\$138,648.48

832 Eglinton Avenue E Floorplan: Lower Level





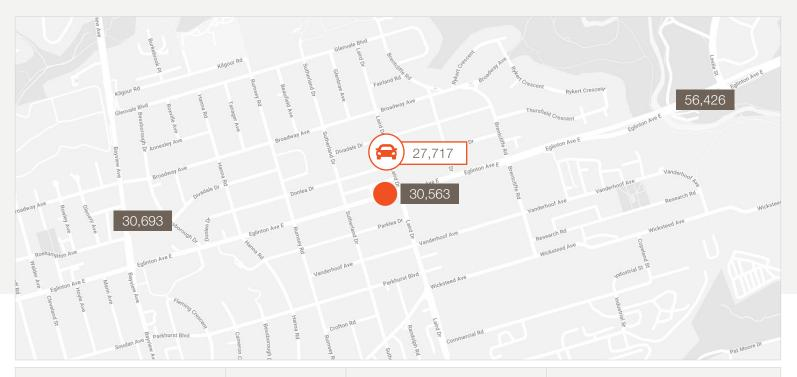
832 Eglinton Avenue E Floor Plan: Main/Upper Level



832 Eglinton Avenue E

832 Eglinton Avenue E






Intersection	Count Date	8 Peak hour Vehicle Volume	8 Peak Hour Pedestrian Volume
Eglinton Avenue E / Bayview Avenue	Oct 21st 2014	30,693	4,920
Eglinton Avenue E / Laird Drive	Jan 28th, 2016	30,563	2,881
Eglinton Avenue E / Leslie Street	Oct 10th 2013	56,426	401

Eglinton Avenue E & Laird Drive Average Vehicle Volume per day (2023): 27,717









832 Eglinton Avenue E

Retail Space For Sublease

Retail Expertise, Street Wise Performance

200-55 University Avenue, Toronto Lennard: 416.649.5920

Statements and information contained are based on the information furnished by principals and sources which we deem reliable but for which we can assume no responsibility. Lennard Commercial Realty, Brokerage.

Trevor Ellis* Senior Vice President 905.247.9229 • tellis@lennard.com

Brian Heming Sales Representative 416.915.5685 • bheming@lennard.com